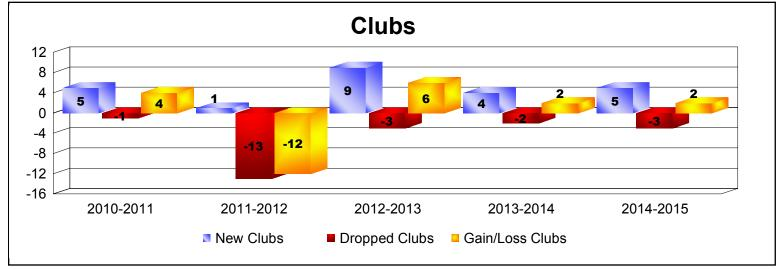
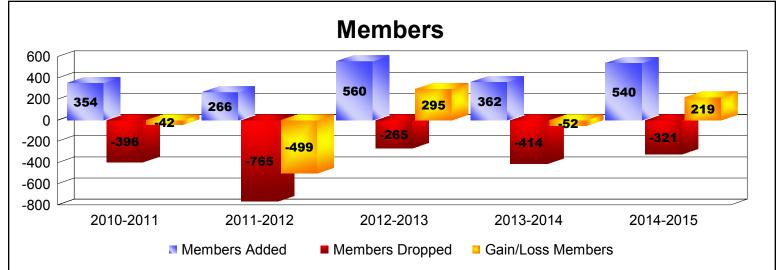
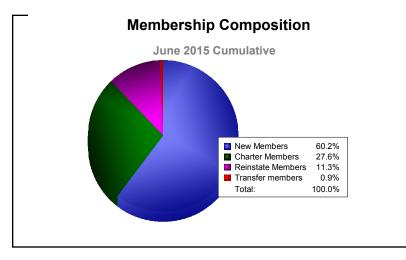
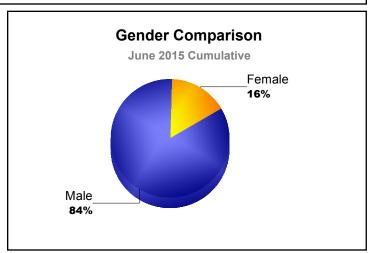
District 315A1 As of June 2015 Cumulative

Year	New Clubs	Dropped Clubs	Gain/ Loss Clubs	New Members	Charter Members	Reinstate Members	Transfer Members	Total Member Added	Total Members Dropped	Gain/ Loss Members
2010-2011	5	-1	4	196	112	31	15	354	-396	-42
2011-2012	1	-13	-12	66	23	176	1	266	-765	-499
2012-2013	9	-3	6	216	189	92	63	560	-265	295
2013-2014	4	-2	2	209	114	14	25	362	-414	-52
2014-2015	5	-3	2	325	149	61	5	540	-321	219
Average	5	-4	0	202	117	75	22	416	-432	-16









MBR0065 Page 1 of 1 7/23/2015 9:09:35AM